SOLAR-DEHUMIDIFICATION LUMBER DRYING

Peter Y. S. Chen and Howard N. Rosen North Central Forest Exp. Station Forest Service, USDA Carbondale, Illinois Wayne A. Helmer Department of Thermal and Environmental Engineering Southern Illinois Univ. Carbondale, Illinois

Because of the high cost and limited supply of oil and natural gas, many industries are seeking ways to conserve energy and are also exploring alternative energy sources. This is particularly true for those industries such as the lumber industry that must dry their product before marketing. Lumber drying consumed 60 to 70 percent of the energy used in lumber processing, or approximately 7.5 x 10^{13} Btu in 1972. This was about 0.1 percent of all the energy used in the United States in that year (7).

Although solar lumber drying kilns have been designed and tested for more than 20 years, few commercial dryers are in operation (4). Drying lumber with solar energy takes longer than conventional kiln drying because of limited kiln temperatures (generally less than 120°F), lack of heat supply at night or during cloudy weather, and unpredictable drying conditions due to changes in the weather. Dehumidification-type wood dry kilns, in which moist air from the lumber is drawn over refrigerator coils to condense out the water, have been in operation commercially in Europe for more than a decade but are just gaining acceptance in North America. Dehumidification kilns dry lumber slower (especially below 20 percent moisture content) and at lower temperatures but require less energy than conventional kilns (3).

The combination of solar-dehumidification drying offers advantages not found when each of these methods is applied separately: initial heat-up of the kiln and wet lumber charge is faster and more economical, drying times are shorter, and drying conditions are less dependent on the weather. Also, the efficiency of the solar collector is increased because of the lowered temperature of air entering the collector. If a nonconventional refrigerant such as R-114 is used, the performance of the dehumidifier is improved by allowing higher operating temperatures.

This paper describes the design of a solar-dehumidifier kiln, and presents the preliminary results on drying rate, power consumption, collector efficiency, and wood quality of 4/4 yellow-poplar (Liriodendron tulipifera) lumber.

Solar-Dehumidifier Kiln Construction

Drying Chamber

The kiln has a wooden frame and inside dimensions of 8 feet by 8 feet by 6.5 feet high. The walls, ceiling, and floor are insulated with 6 inches of Fiberglas¹ wool and 2 inches of styrene foam. The interior of the kiln is covered with an exterior plywood that is coated with a sealer. Aluminum siding covers the outside walls. The air inside the kiln is circulated by a 27-inch fan attached to a 1-hp motor (2).

Solar Collectors

Surface area of the solar collectors is 122 square feet. The absorber plates are made from aluminum beer cans cut in half and painted black. Double layer Fiberglas sheets form the cover plates. Blowers circulate the kiln air through the collectors when the collector outlet temperature exceeds the kiln temperature (2).

Dehumidifier

The dehumidifier consists of a 1-1/2-hp open compressor driven by an 1,800 Rpm, 2-hp, 220-volt motor. The compressor and motor are housed outside of the kiln so that they are not exposed to the high temperatures in the kiln (Figure 1). A check valve in the discharge line prevents liquid from backing up into the compressor during off cycle operation.

The condenser has 2.5 square feet of face area and 193 square feet of surface area and is mounted so that the kiln fan will continually draw kiln air through it. The liquid refrigerant leaving the condenser goes through a thermo expansion valve that produces 10°F superheat at the compressor inlet. The evaporator is four rows deep and has a surface area of 78 square feet and a face area of 1 square foot. Moist air from the kiln is drawn through the evaporator, which cools and removes the moisture from Then the cool, dry air is divided into two flow streams--one it. to each of the two solar collectors. The refrigerant leaving the evaporator returns to the compressors through 1/2-inch copper All refrigeration tubes are insulated to reduce heat tubing. A suction line accumulator is upstream of the compressor losses. to reduce slugging during start-up.

System Control

Two control devices are used in the solar-dehumidifier kiln: (1) the solar collector blowers activate whenever the outlet temperature of the collector exceeds the kiln temperature and (2) the dehumidifier activates whenever the relative humidity (RH) in the kiln exceeds a preset value on the humidistat (e.g., 80 percent). However, when there is no sunshine but the RH in the kiln exceeds a preset value, the blowers will be on but the air flowing through the evaporator will return to the kiln without going through the solar collectors (Figure 1). Thus, the control of the solar collectors and the dehumidifier are independent of each other. A thermocouple on the compressor discharge line shuts off the compressor motor when the refrigerant temperature exceeds a preset value (about 225°F) to avoid damage to the compressor discharge valve.

Materials and Methods

A 500-board-foot charge of green 4/4 yellow-poplar boards were dried from 121 percent moisture content (MC) to 8 percent MC in a solar-dehumidifier kiln in December 1979. The boards were 8 feet long, 4 or 6 inches wide, and 1 inch thick.

Kiln air velocity was set at 250 feet per minute (fpm), and the solar collector air velocity was set at 520 fpm. The humidistat was set from 25 to 80 percent RH depending on the MC of the wood (Table 1). An attempt was made to relieve drying stresses in the wood by resetting the humidistat back to 80 percent RH for 14 hours when the three wettest sample boards reached 15 percent MC.

Boards were weighed before and after drying to calculate the total weight of water removed. Weights of six sample boards were checked twice a day until the three wettest boards reached 8 percent MC. Twenty percent of the boards were measured for thickness and width at three different points before and after drying to calculate shrinkage due to drying. All boards were graded before and after drying to determine grade drop due to drying. After kiln drying, those 20 percent randomly selected boards were measured for crook, bow, and twist, and all boards were inspected for surface checking, end checking, and collapse. Two stress pins were cut from each of the six moisture sample boards and from each of six randomly selected boards to examine the degree of drying stresses.

The electric energy consumed by the compressor motor for the dehumidifier was recorded by a watt-hour meter. The power consumption rates of the collector blowers and the circulation fan were measured by an ampere meter. The hours of operation of the fan and blowers were automatically recorded.

The ambient temperatures (both dry and wet bulb), the kiln temperatures (both dry and wet bulb), and the inlet and the outlet temperatures of solar collectors were recorded at 10-minute intervals. Also, solar radiation was recorded throughout the run by a pyranometer mounted on the solar collectors.

Results and Discussion

The time required to dry green 4/4 yellow-poplar lumber from 121 percent MC to 8 percent MC in the solar-dehumidifier kiln was 18 days during December 1979. This was approximately twice as fast as drying in a solar kiln during the winter months of the year $(\underline{6})$ but was only half as fast as drying in a conventional steam- or gas-heated kiln (5). Drying from green to 20 percent MC took 12 days, during which the drying rate was constant at about 8 percent MC/day (Figure 2). Then the drying rate slowed down considerably from 20 percent MC to 8 percent MC. Two apparent causes contributed to the decrease in drying rate during this period. First, the humidistat was set back to 80 percent RH for 14 hours between days 13 and 14 to equalize and thereby relieve drying stresses in the wood (Table 1). Second, the dehumidifier was shut down due to a refrigerant leak for 21 hours between days 15 and 16, which greatly reduced the drying rate during that period. The average kiln temperature during the run was only 94°F because two-thirds of the days were cloudy. This

53

low kiln temperature reduced the dehumidifier's capacity to remove water from the wood and, thus, slowed down the drying rate during the entire run. The dehumidifier only removed 4.0 lb of water/hr during the run but it is capable of removing 20 lb/hr at 180°F.

The efficiency of the solar collector during sunny days was about 43 percent, which was expected because the air velocity through the collectors was reduced to decrease power consumption and to increase the outlet temperature.

The quality of solar-dehumidifier dried wood was excellent and the light color of the lumber was aesthetically pleasing. No collapse, surface checking, or end checking was noted and volumetric shrinkage was similar to solar kiln-dried but 20 percent less than conventional kiln-dried yellow-poplar (Table 2). The dry warpage was slightly less than solar and slightly more than conventional kiln-dried yellow-poplar. Drying degradation was less than solar drying. The 14-hour reversal of RH in the kiln to 80 percent did not remove the moderate drying stresses that occurred in the solar-dehumidifier dried wood (Figure 3).

Although the run consumed approximately three-fourths of the power compared to a conventional kiln (1), it consumed the same amount of power as a solar kiln (6). High air velocity across the condenser and continuous running of the kiln circulation fan accounted for about 40 percent of the total power consumption.

Future Plans

We plan to test at least one run per season for 1 year to examine the affect of season on the drying time and rate of 4/4 yellow-poplar. We expect a better performance of the dehumidifier in spring through fall. Operating at a higher kiln temperature will increase the capacity of the dehumidifier to remove water as well as increase the drying rate of the lumber.

We also plan to try to reduce power consumption through better control of blowers and the circulation fan.

Footnote

¹Mention of trade names does not constitute endorsement of the products by the USDA Forest Service.

Literature Cited

- Cech, M. Y., and Pfaff, F. 1978. Dehumidification drying of spruce studs. Forest Prod. J. 28(3):22-26.
- Chen, P. Y. S., and Rosen, H. N. 1979. Drying yellow-poplar in a highly efficient solar kiln. <u>In</u> Proceedings Annual Western Dry Kiln Clubs Meeting, Coeur d'Alene, Idaho, May 10, 1979. p. 23-32.
- Huber, H. A. 1977. Dehumidification drying of wood. Woodworking and Furniture Digest 79(5):51-52.

- McMillen, J. M., and Wengert, E. M. 1978. Drying eastern hardwood lumber. Forest Products Laboratory, USDA Forest Service, Madison, Wisconsin. Agric. Handb. No. 528, p. 70.
- Rosen, H. N. 1977. Impinging air jets and high temperatures to dry lumber. <u>In</u> Proceedings of 5th Annual Hardwoods Symposium of the Hardwood Research Council, Asheville, North Carolina. p. 18-27.
- Rosen, H. N., and Chen, P. Y. S. 1980. Drying lumber in a kiln with external solar collectors. AIChE Symposium Series (In press).
- Skaar, C. 1977. Energy requirements for drying lumber. In Practical Application of Solar Energy to Wood Processing, Workshop Proceedings, Virginia Polytechnic Institute and State University, Blacksburg, Virginia. p. 29-32.

Table 1.--Drying conditions and moisture content (MC)

	:		;		: Drying chamber			:		
Elapsed	:	RH	:	MC of	:	Maximum		Minímum	:	
time	:		:	lumber	:	daily temperature	:	daily RH	:	Insolation
Days		Percent		Percent		°F		Percent		Btu/ft ² -day
0		80		121		85		66		1,681
1		80		113		103		56		1,013
2		80		102		88		70		100
3		80		96		71		72		459
4		80		91		101		65		1,932
5		80		79		95		60		1,848
6		80		69		77		66		491
7		80		63		92		58		1,498
8		80		55		98		68		1,884
9		75		47		108		65		1,794
10		65		37		110		57		1,763
11		35		27		89		52		93
12				20		91		44		80
13		²⁵ 80 ¹ /		15		100		41		95
14		25		13		98		41		77
$\frac{152}{15}$		25		11		86		38		80
$\frac{152}{152}$		25		10		105		46		1,228
17		25		9		94		37		152
18		25		8		95		37		486

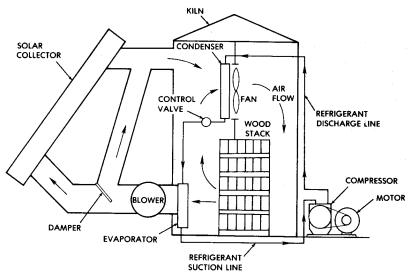
of solar-dehumidifier dried 4/4 yellow-poplar lumber

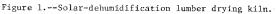
 $1/_{\rm Humidistat}$ was set back to 80 percent RH for 14 hours. $2/_{\rm Dehumidifier}$ inoperational for 21 hours.

Table 2.--Comparison of properties of solar-dehumidifier, solar ($\underline{6}$), and conventional kiln-dried ($\underline{5}$) 4/4 yellow-poplar

Property	: Solar- : dehumidifier		Conventional kiln
Moisture content, %			
Green	121	99	102
Dry	8	14	8
Dry warpage, inches			
Twist	0.08	0.17	0.09
Bow	0.11	0.13	0.05
Crook	0.19	0.19	0.03
Volumetric shrinkage,	% 9.6	9.2 ¹ /	12.1
Grade drop, %	3.0	5.0	-

 $\frac{1}{Corrected}$ to 8 percent moisture content.





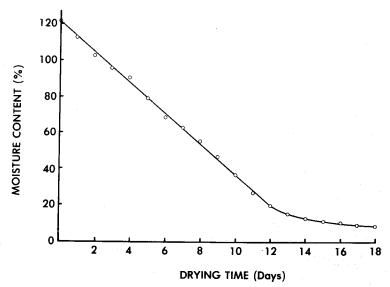


Figure 2.--Drying curve for solar-dehumidification drying of 4/4 yellowpoplar during December 1979 in southern Illinois.

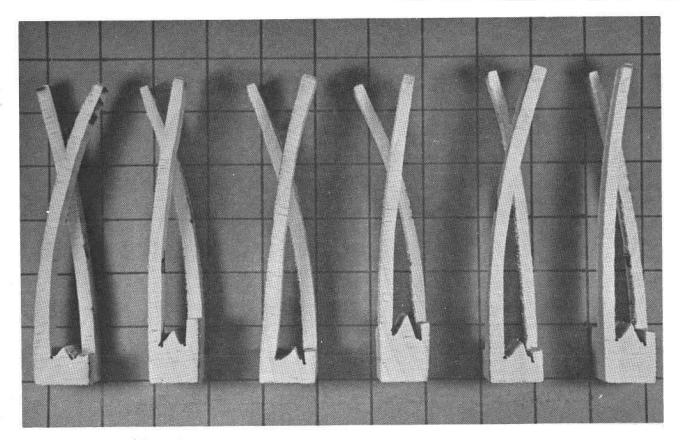


Figure 3.--Demonstration of internal stresses remaining in solar-

dehumidifier dried lumber.

58