
Station Circular 112

June 1935


The Black Widow Spider

(Latrodectus mactans Fabr.)

By Don C. Mote and Kenneth Gray



Agricultural Experiment Station Oregon State Agricultural College CORVALLIS



THE BLACK WIDOW GUARDS HER NEST

Although apparently on guard, the black widow conducts herself with all the timidity and shyness common to most of the other spiders. She spins an irregular web of large, coarse strands and constructs from four to nine silken cocoons or egg sacs during the summer.

The Black Widow Spider

(Latrodectus mactans Fabr.)

By

DON C. MOTE and KENNETH GRAY

THE purpose of this circular is to answer the constantly increasing number of letters and calls requesting the determination of and information on the life habits and control of the black widow spider, *Latrodectus mactans* Fabr. This infamous spider has been present in Oregon for many years but has attracted very little attention until recently. Last year it became unusually numerous in its normal habitat and was taken in localities in which it had not heretofore been known to occur. A few cases of spider bites requiring medical attention were reported.

Black widow described. In view of the fact that certain insects and many innocent and harmless spiders were sent the laboratory during the past summer's outbreak of the black widow, a brief description of the spider and its near relatives is in order.

Spiders and insects belong to the same division of the animal kingdom. Both are air-breathing Arthropods. Spiders have the head and thorax

usually grown together; they have four pairs of legs and no antennae. Insects have the head, thorax, and abdomen distinct; they have three pairs of legs and one pair of antennae.

The black widow belongs to a family of spiders



Figure 1. THE COMB. 10 x.

The comb on the last segment of the fourth pair of legs is used in pulling the web from the spinnerets and swiftly throwing it around the unhappy insect that strays too near the web of the fenale black widow.

commonly known as the comb-footed spiders, so-named because of the comb-like structure on the last or terminal segment of the fourth pair of legs (Figure 1). This comb is used for throwing the strands of web over the prey. Each leg has three claws at the end of the last or tarsal segment. These spiders also have eight eyes. A number of the comb-footed spiders occur so commonly in houses that they are known as house spiders. Some of these house spiders closely resembling the black widow in general form, size, and color, except for the colored markings on the underside of the abdomen, occur in Oregon. Since the colored markings apparently are indistinct or absent in some of the black widow spiders, the two species may be confused. The genus *Latrodectus* (black widow), however, can be recognized readily by the fact that its side or lateral eyes are far apart while those of its near relatives almost touch each other (Figure 2).

The female black widow spider is 11 to 2 inches long, legs extended,

glossy, coal-black, round-bodied, and long-legged in contrast to the shorterlegged, depressed angular form of many spiders. The head and thorax are very small in contrast to the large, round, shiny black, shoe-button-like abdomen. This resemblance of the abdomen to a shoe button gives the spider one of its popular names, the "shoe button" spider. The underside




Figure 2. Left: The lateral eyes of the black widow spider are far apart. Right: The eyes of the near relatives nearly touch each other.

of the abdomen is marked with one or more red spots which vary in number, size, and shape, or may be absent. The most constant mark is one shaped somewhat like an hour glass, from which is derived another popular name, the "hour glass" spider (Figure 3).

The male is much smaller than the female, $\frac{1}{4}$ inch in length, and even more conspicuously marked (Figure 4). In addition to the ventral mark of the female, it has several pairs of whitish stripes with pale brown intervals along the sides of the abdomen.

Curiously, the younger stages of both sexes show markings similar to those on the male.

The web resembles that of other closely related house spiders in that it has no pattern or design. It consists of an irregular helter-skelter arrangement of coarse strands of silk. The strands are much coarser than are those of other spiders.

The spider widely distributed in the United States. The black widow, formerly common only in the South, has spread to other sections of the United States and Canada. It is reported as occurring in the northern states of Washington, Idaho, Montana, Colorado, North Dakota, Michigan, Indiana, Ohio, Pennsylvania, New York, and New Hampshire.

In Oregon it apparently occurs in greatest abundance cast of the Cascade Range, but it has been taken also in the counties of Multnomah, Yamhill, Polk, Benton, Douglas, and Josephine.

Occasionally found in residences in cities. In the literature, the black widow is said to spin its web in dimly lighted places such as under stones, pieces of wood on the ground, about stumps, in holes, deserted ground-




Figure 3. The "Hour Glass."

The underside of the abdomen of the female is marked with one or more red spots. The most constant mark is one shaped like an hour glass.

squirrel burrows, and in out buildings. During the present outbreak it has often been taken in the basements of residences and other buildings that are frequently occupied.

Walter A. Holt, Umatilla county agent, reports that the spiders brought into his office for examination were found "at various places around buildings, including basements, porches, and foundations, old piles of lumber, and in barns." "Well curbings have provided shelter for a few of the spiders, especially abandoned wells or where conditions were particularly dry."

Two specimens taken under rocks in a rock garden are reported by L. P. Wilcox, Jackson county agent.

Reports by E. M. Hauser, assistant county agent, Malheur county, indicate that 50 per cent of the specimens brought in for identification came




Figure 4. The head and the thorax of the female (left) are very small in contrast to the large, round, shiny black shoe-button-like abdomen. The male (right) has a red or pale-brown stripe along the middle of the back and may have a series of stripes along the sides of the abdomen.

from basements of residences, 35 per cent from garages and other out buildings infrequently used, and the remainder from wood piles and in a few instances from lumber piles.

Most of the black widows that were brought into the office of C. A. Henderson, Klamath county agent, came from rock walls, piles of rock, piles of lumber, or from under boards or other debris adjacent to dwellings. "Quite a number have also been taken from the dark corners of basements. One was found in a basement near the door where it was open and light. Another one was found in the back hallway on the ceiling. Another was found wandering around the backyard at noon of a warm sunny day. Another was found under an old weather vane under the back porch."

6

Of the specimens taken in the vicinity of Corvallis, one was found in a commercial garage in Corvallis, two were taken in water meter boxes in the city of Philomath, and one in a rock pile in a vacant field near Corvallis.

Quite a number are reported by H. H. Stage, Associate Entomologist, Bureau of Entomology and Plant Quarantine, U. S. Department of Agriculture, as taken in a railway freight warehouse in Portland.

Life habits described. The black widow spins an irregular, tangled web of large, coarse strands with a funnel-shaped tube usually leading into the web from a place in which the spider is concealed. The web is both a snare or trap to catch flies and other insects, and a nursery for rearing the young.

From 4 to 9 silken egg sacs or cocoons are constructed during the summer, hung balloon-like in the web, and carefully guarded by the female. Mr. John Pierson, assistant in the Department of Entomology, Oregon State College, who has been collecting and studying the habits of the black widow, reports that each cocoon contains approximately 300 eggs. In about 30 days after the eggs are laid, hundreds of tiny gray spiders swarm out of the cocoon with ravenous appetites, attacking plant lice and other insects at once, even feeding upon each other. The young spiders grow rapidly, increasing in size with each molt, but are said not to attain full maturity until the next spring.

Food habits are the same as those of other spiders. The black widow however, does appear to have a more virulent paralyzing effect on the prey. Its actions consequently are more aggressive in biting the victim, according to C. B. Philip, Associate Entomologist, U. S. Public Health Service. "Frequently little effort is expended in wrapping the prey with web, following ensuarement, the spider preferring to stand by after biting an appendage of the victim until its struggles have ceased. This apparent reliance on its venom to paralyze its prey and its readiness to bite anything disturbing the web not too violently, may explain its seeming aggressiveness or relative frequency of reported bites of persons compared to lack of authentic reports of attack by other web spinning species." Some students say the black widow is a timid animal because it retreats into its hiding place when disturbed. Baerg says it is not disposed to bite readily. In fact, he had to coax the spider to bite his finger.

Entomologist allows spider to bite him for Science' sake. Mr. W. J. Baerg, Entomologist, University of Kansas, permitted a black widow to bite his finger for several seconds. "From the point of view of the experimenter, the results were all that could be desired", reports Baerg; "from the subject's point of view, they were slightly severe." The first effect of the spider bite was sharp, piercing, and painful. The area near the bite at first turned white (as after a bee sting), but in a short time became very red and slightly swollen. In about fifteen minutes an aching pain developed in the tendons of the left shoulder; a half hour later the entire arm felt lame and the aching was more marked. In two hours the pain in the left hand was severe, a sharp burning sensation, and the pain in the muscles had extended to the chest. Four hours after the bite, the severe aching pain had extended to the hips and legs, the chest felt cramped, breathing and speech were forced and irregular. Others have described the pain at this time as excruciating or agonizing, and commonly continuous but occasionally cramp-like or internittent. A mild fever and slight rise in body temperature occurs. Profuse perspiration, restlessness, difficulty in sleeping and in breathing, nausea and vomiting, and localized swelling have been reported.

Baerg soon sought the services of a physician and went to the hospital, where a series of hot baths gave him relief. He left the hospital feeling practically normal four days after the spider bite.

Last year Dr. Allan Walker Blair of the University of Alabama likewise permitted a black widow spider to bite him.

Treatment. A wide variety of therapeutic agents are reported in the literature. The real value of these has not in most cases been determined. Baerg feels convinced that the hot-water bath, as hot as the patient can endure, is by far the best measure for alleviation of the pain. He would recommend a hot bath three or four times in twenty-four hours, and believes it important that the region where the bite took place be kept in the hot water during the bath. Hot packs of 50 per cent solution of Epsom salts over the bite are said to give relief. Cutting or sucking out the poison and the use of potasium permanganate appear to be questionable and may lead to local infection. The treatment of the bite with potasium permanganate had no perceptible effect. Sodium bromide pills apparently did nothing to subdue the pain. Baerg believes the use of morphine valueless in reducing the pain. Recently the development of an anti-venom serum for the black widow bite has been reported (Becker and D'Amour). It is hoped that the effectiveness and availability of this method of treatment may soon be assured.

Preventive measures. The black widow is the only spider occurring in Oregon known to be harmful. Other spiders are harmless, interesting, and of value in maintaining nature's balance so necessary to the welfare of man. As a matter of fact, one spider, a Solpugid by name, appears to be a formidable enemy of the black widow, according to Mr. Ralph Brooke, assistant county agent, Klamath Falls. Mr. Brooke relates an intensely interesting story of a fight between these two spiders, from which the Solpugid emerged the victor.

Protection against the accidental bite of the black widow spider may be attained by freeing inhabitable dwellings of the spiders and protecting the exposed parts of the body while working in places infested by the spiders. The basements of residences, garages, and other out buildings may be kept free from spiders by diligently and persistently destroying the webs, killing the spiders and the eggs in the cocoon, using a broom or other satisfactory weapon. In doing this work, care should be exercised to prevent the spiders, in their wild scramble to escape, from dropping on to one's clothing. The seat of the outdoor toilet should be hinged in order that it may be raised for the purpose of destroying the webs and spiders that occur there. Spraying the out buildings thoroughly with a dormant oil emulsion, 5 gallous to 100 gallous of water, or a lime sulfur solution, 10 gallous to 100 gallons of water, should be of value in killing the spiders and freeing the buildings of them. Creosote spray has proved valuable as a repellent and killing agent. It may be used to spray the under side and corners of outdoor toilet seats. Fly sprays are found to act only as moderated repellents and temporarily paralyze the spider on contact. Unless the spider is crushed or otherwise killed when it falls to the floor it will recover. Tightly

8

screening the doors and windows of the house from basement to attic is of value in preventing the spiders gaining entrance into the house. Cleanliness and sanitation about the residence—i.e., cleaning up and destroying rubbish, weeds, dead grass, and clearing the yard of piles of tin cans, rocks, etc.— are suggested.

BIBLIOGRAPHY

- 1. Comstock, John Henry. The Spider Book. Doubleday, Page and Company, Garden City, New York.
- Baerg, W. J. The Black Widow: Its Life History and the Effects of the Poison. The Scientific Monthly, Vol. XVII, No. 6, Dec. 1923, pp. 535-547.
- Baerg, W. J. The Effects of the Bite of Latrodeclus mactans Fabr. The Journal of Parasitology, Vol. IX, No. 3, Mar. 1923, pp. 161-169.
- Bogen, Emil. Poisonous Spider Bites: Newer Developments in our Knowledge of Arachnidism. Annals of Internal Medicine, Ann Arbor, Mich. 6:307-456, Spet. 1932. Abstract—Jour. A. M. A., Vol. 99, No. 24, Dec. 10, 1932.
- Becker, Francis E., and D'Amour, Fred E. Anti-Serum Against Black Widow Spider Venom. Proceedings of the Society for Experimental Biology and Medicine, 1934, 32, 166-167.
- Philip, Cornelius B. Arachnidism or Black Widow Spider Poisoning. Rocky Mountain Laboratory, U. S. Public Health Service, Hamilton, Montana. Sta. Cir. No. 6, revised Sept. 1934.
- Jellison, Wm. L., and Philip, C. B. The Biology of the Black Widow Spider, *Latrodectus macta.s.* Science, V. 81, No. 2090, Jan. 18, 1935, page 71.
- Shrum, Elmer L. Black Widow Spider Found Timid Creature. The Sunday Oregonian, Dec. 30, 1934. Wild Life Lines by Herbert S. Lampman.
- 9. Herms, W. B., Bailey, S. F., and McIvor, Barbara. The Black Widow Spider. The University of California, Agricultural Experiment Station, Berkeley, Cal., Bulletin 591, June 1935.

العندين مند الاحد الا	#1
OREGON STATE BOARD OF HIGHER EDUCATION	
OKEGON STATE BOARD OF HIGHER EDUCATION	
Lief S. Finseth	
B. F. Irvine	
Herman Oliver	
Edward C. Pease	
F. E. Callister	
Beatrice Walton Sackett	!
F. E. Callister	!
W I Kerr DSc. LLD Chancellor of Higher Education	
STAFF OF AGRICULTURAL EXPERIMENT STATION	
Staff members marked * are United States Department of Agriculture	
investigators stationed in Oregon	
Geo. W. Peavy, M.S.FPresident of the State College Wm. A. Schoenfeld, B.S.A., M.B.APresident of the State College R. S. Besse, M.SVice Director Esther McKinneyAccountant	
R. S. Besse, M.S.	
Esther McKinney Accountant	
Division of Agricultural Economics E. L. Potter, M.SAgricultural Economist; In Charge, Division of Agricultural Economics	l
E. L. FORET, M.S. Agricultural Economist, in Charge, Division of Agricultural	
Agricultural Economics W. H. Dreesen, Ph.DAgricultural Economist	
W. H. Dreesen, Ph.DAgricultural Economist	
 W. H. Dreesen, Ph.D	
H. D. Scudder, B.SEconomist (Farm Management)	
H. E. Selby, M.S. Management)	
G. W. Kuhlman, M.S. Associate Economist (Farm Management)	
A. S. Burrier, M.S. Associate Economist (Farm Management)	F
F. B. Hurd, M. SAssociate Economist, Division of Farm Management, Bureau of	
Division of Animal Industries	
D M Decade A M Deire Huckandman, In Charge Division of Animal Industries	
P. M. Brandt, A.MDairy Husbandman, in Charge, Division of Finner International Animal Husbandry	
Animal Husbandman	ı
A W Oliver M S Assistant Animal Husbandman	i.
A. W. Onver, M.S	
I R Jones Ph D	L
Fish, Game, and Fur Animal Management	
R. E. Dimick, M.S	÷
R. D. Dinner, M.G.	
A G Lunn BS	ł
F. L. Knowlton, M.SPoultry Husbandman	L .
A. G. Lunn, B.S	L
Veterinary Medicine	
B. T. Simms, D.V.M	1
W. T. Johnson, B.S., D.V.M	C .
J. N. Shaw, D.V.M. Associate Veterinarian Bureau of Animal Industry*	ė
F M Dickinson DVM Assistant Poultry Pathologisi	t
F. M. Bolin, D.V.M. Assistant Veterinarian*	£
O. H. Muth, D.V.M., M.SAssistant Veterinarian'	¢
Weterinary Medicine Veterinariar B. T. Simms, D.V.M. Poultry Pathologist W. T. Johnson, B.S., D.V.M. Poultry Pathologist J. N. Shaw, D.V.M. Associate Veterinarian R. Jay, D.V.M. Associate Veterinarian E. M. Dickinson, D.V.M. Assistant Poultry Pathologist F. M. Bolin, D.V.M. Assistant Veterinarian O. H. Muth, D.V.M., M.S. Assistant Veterinarian O. L. Searcy, B.S. Techniciar	1
Division of Plant Industries	
G. R. Hyslop, B.SAgronomist; In Charge, Division of Plant Industries	5
G. R. Hystop, B.SAgronomist, in Charge, Division of France Crops and Diseases' H. A. Schoth, M.SAssociate Agronomist; Division of Forage Crops and Diseases' D. D. Hill, M.SAssociate Agronomist; D. C. Smith, Ph.DAssistant Plant Breeder, Fiber Plant Investigations' Grate Cole Fleischman, A.BAssistant Botanist, Division of Seed Investigations' A. E. Gross, M.S	
H. A. Schoth, M.S. Associate Agronomist; Division of Forage Crops and Diseases	*
D. D. Hill, M.SAssociate Agronomis	t
D. C. Smith, Ph.D. Assistant Agronomist	*
B. B. Robinson, Ph.D. Assistant Plant Breeder, Fiber Plant Investigations	*
A F Gross M S Research Fellow in Farm Crow	5
A. E. Gross, M.S. Horticulture W. S. Brown, M.S., D.Sc. Horticulture A. G. B. Bouquet, M.S. Horticulturist (Vegetable Crops) E. H. Wiegand, B.S.A. Horticulturist (Vegetable Crops) H. Hartman, M.S. Horticulturist (Pomology) C. E. Schuster, M.S. Horticulturist (Fruits and Vegetable Crops and Diseases) W. P. Duruz, Ph.D. Horticulturist (Fruits and Vegetable Crops and Diseases) G. F. Waldo, M.S. Assistant Pomologist (Fruits and Vegetable Crops and Diseases) T. Onsdorfi, B.S. Assistant Horticulturist (Horticultural Products)	
W S Brown MS DSc Horticulturist	t
A. G. B. Bouquet, M.S.)
E. H. Wiegand, B.S.AIlorticulturist (Ilorticultural Products))
H. Hartman, M.S)
C. E. Schuster, M.SHorticulturist (Fruits and Vegetable Crops and Diseases)	×.
W. P. Duruz, Ph.D. Horticulturist (Plant Propagation) *
G. F. Waldo, M.S. Assistant Pomologist (Fruits and Vegetable Crops and Diseases)	Ň
1. Onsuoni, D.S	′
ġ ┓ 1	
-	

STATION STAFF—(Continued)			
	Soil Science		
W. 1., Powers, Ph.D.,	Soil Science Soil Scientist gation and Drainage Engineer, Bur. of Agric. Engineering* Associate Soil Scientist Assistant Soil Scientist(Soil Survey)		
M R Lewis C E Lewis	Soil Scientist (Fertility)		
R. E. Stephenson, Ph.D.	gation and Drainage Engineer, Bur. of Agric. Engineering*		
E. F. Torgerson, B.S.	Assistant Soil Scientist (Soil Survey)		
	Other Departments		
IS Iones MSA	Agricultural Chemistry Chemist in Charge Chemist (Insecticides and Fungicides) Chemist (Animal Nutrition) Associate Chemist (Horticultural Products) Associate Chemist (Horticultural Products)		
R. H. Robinson, M.S.	Chemist (Insecticides and Functioides)		
J. R. Haag, Ph.D.	Chemist (Animal Nutrition)		
M B Hatch M.S.	Associate Chemist (Horticultural Products) Assistant Chemist		
M. D. Haten, M.S.	Assistant Chemist		
	Agricultural Engineering		
F. E. Price, B.S.	Agricultural Engineer in Charge Assistant Agricultural Engineer		
C. Ivan Branton, B.S	Assistant Agricultural Engineer		
D			
I. E. Simmons MS	Bacteriologist in Charge		
W. B. Bollen, Ph. D.	Bacteriology Associate Bacteriologist Assistant Bacteriologist		
	Task and a land		
D. C. Mote, Ph.D.			
A. O. Larson, M.S.	Entomologist in Charge Entomologist (Household and Stored Products Insects)* Associate Entomologist Assistant Entomologist Assistant Entomologist Field Assistant (Entomology) Field Assistant (Entomology)		
B. G. Thompson, M.S.	Associate Entomologist		
S. C. Jones, M.S.	Assistant Entomologist		
K. W. Gray, M.S. W. D. Edwards, B.S.	Field Assistant (Entomology)		
11. D. Edwards, D.S.	Field Assistant (Entomology)		
Maud M Wilson A M	Home Economics		
C E Omera Di D	Plant Pathology —Plant Pathologist —Plant Pathologist —Associate Plant Pathologist (Insecticide Control Division, inistration)* —Pathologist —Associate Pathologist (Division of Fruits and Vegetable ————————————————————————————————————		
S. M. Zeller, Ph.D.	Plant Pathologist		
F. D. Bailey, M.S.	Associate Plant Pathologist (Insecticide Control Division.		
Food and Drug Adm F P McWhorter Ph D	mistration)*		
P. W. Miller, Ph.D.	Associate Pathologist (Division of Fruits and Vegetable		
Crops and Diseases)*			
T. Dykstra, M.S.	sistant Plant Pathologist (Division of Fruits and Vegetable		
Crops and Diseases)*	the state i annotagist (invision of i fuits and vegetable		
H. H. Millsan	Assistant Pathologist (Cereal Crops and Diseases)*		
	 A. Byestra, M. S		
C. D. Byrne M S	Publications and Nerus Serance		
C. D. Byrne, M.S E. T. Reed, B.S., A.B	Publications and Nerus Serance		
C. D. Byrne, M.S. E. T. Reed, B.S., A.B. D. M. Goode, B.A.	Publications and Nerus Serance		
C. D. Byrne, M.S E. T. Reed, B.S., A.B. D. M. Goode, B.A. J. C. Burtner, B.S.			
	Publications and News Service Director of Information Editor of Publications Editor of Publications Associate in News Service		
	Publications and News Service Director of Information Editor of Publications Editor of Publications Associate in News Service		
	Publications and News Service Director of Information Editor of Publications Editor of Publications Associate in News Service		
	Publications and News Service Director of Information Editor of Publications Editor of Publications Associate in News Service		
	Publications and News Service Director of Information Editor of Publications Editor of Publications Associate in News Service		
	Publications and News Service Director of Information Editor of Publications Editor of Publications Associate in News Service		
	Publications and News Service Director of Information Editor of Publications Editor of Publications Associate in News Service		
	Publications and News Service Director of Information Editor of Publications Editor of Publications Associate in News Service		
	Publications and News Service Director of Information Editor of Publications Editor of Publications Associate in News Service		
	Publications and News Service Director of Information Editor of Publications Editor of Publications Associate in News Service		
	Publications and News Service Director of Information Editor of Publications Editor of Publications Associate in News Service		
	Publications and News Service Director of Information Editor of Publications Editor of Publications Associate in News Service		
	Publications and News Service Director of Information Editor of Publications Editor of Publications Associate in News Service		
	Publications and News Service Director of Information Editor of Publications Editor of Publications Associate in News Service		